SOCKET END SUPPORT BRACKET – INTERNAL FOR MOUNTING INSIDE CARBON STEEL DUCTS

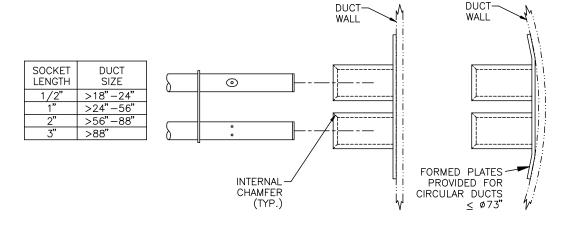
STANDARD CONSTRUCTION

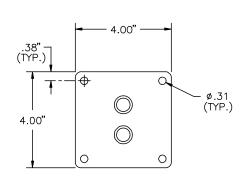
Sockets. Stainless steel tubing. Plate. Stainless steel tubing. 10 ga. (0.135) stainless steel.

FUNCTION

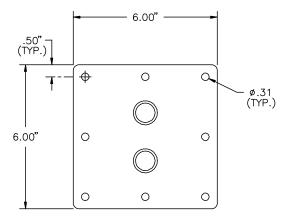
This bracket provides an alternate means for guide-in and securing the end of stainless steel VOLU-probes inside carbon steel ducts. Bracket may be bolted in place or welded directly to duct wall.

DIMENSIONAL SPECIFICATIONS (inches)





FOR PROBES >18-24" LONG



FOR PROBES >24-240" LONG



AIR MONITOR CORPORATION